TOSHIBA CMOS Digital Integrated Circuit Silicon Monolithic

TC7SZ32AFE

2 Input OR Gate

Features

• High output drive: ±24 mA (typ.)

 $@V_{CC} = 3 V$

• Super high speed operation: tPD 2.4 ns (typ.)

 $@V_{CC} = 5 \text{ V}, 50 \text{ pF}$

• Operation voltage range: $V_{CC (opr)} = 1.8 \sim 5.5 \text{ V}$

• Supply voltage data retention: $V_{CC} = 1.5 \sim 5.5 \text{ V}$

• Latch-up performance: ±500 mA

• ESD performance: Human body model $> \pm 2000 \text{ V}$

Machine model $> \pm 200 \text{ V}$

Power down protection is provided on all inputs.

ullet Matches the performance of TC74LCX series when operated at 3.3 V VCC

• Input rise and fall time (tr, tf) (recommended operation condition)

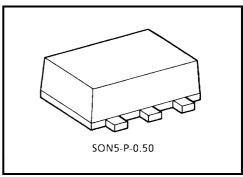
@Vcc = 1.8 V, 2.5 V \pm 0.2 V: 0~20 ns/V

 $@V_{CC} = 3.3 \text{ V} \pm 0.3 \text{ V}: 0 \sim 10 \text{ ns/V}$

 $@V_{CC} = 5.5 \text{ V} \pm 0.5 \text{ V}: 0 \sim 5 \text{ ns/V}$

Maximum Ratings (Ta = 25°C)

Characteristics	Symbol	Rating	Unit
Supply voltage range	V _{CC}	-0.5~6	V
DC input voltage	V _{IN}	-0.5~6	V
DC output voltage	V _{OUT}	-0.5~V _{CC} + 0.5	V
Input diode current	I _{IK}	±20	mA
Output diode current	lok	±20	mA
DC output current	lout	±50	mA
DC V _{CC} /ground current	I _{CC}	±50	mA
Power dissipation	PD	150	mW
Storage temperature	T _{stg}	-65~150	°C
Lead temperature (10 s)	TL	260	°C



Weight: 0.003 g (typ.)

Electrical Characteristics

DC Characteristics

C Test		Test					Га = 25°()	Ta = -40~85°C		
Characteristics	Symbol	Circuit	Test Condition		V _{CC} (V)	Min	Тур.	Max	Min	Max	Unit
High-level input V _{IH} —				1.8	0.75 × V _{CC}	_	_	0.75 × V _{CC}	_	V	
voltage	VIН		_		2.3- 5.5	0.7 × V _{CC}		_	0.7 × V _{CC}	_	
Low-level input voltage				1.8	_		0.25 × V _{CC}	_	0.25 × V _{CC}	V	
			_	2.3- 5.5	_		0.3 × V _{CC}	_	0.3 × V _{CC}	V	
					1.8	1.7	1.8	_	1.7	_	
			I _{OH} = -100 μA	2.3	2.2	2.3	_	2.2	_		
			V _{IN} =	10Н = -100 µА	3.0	2.9	3.0	_	2.9	_	V
High-level	Vou				4.5	4.4	4.5	_	4.4	_	
output voltage VoH —		V _{IH} or	$I_{OH} = -8 \text{ mA}$	2.3	1.9	2.15	_	1.9	_	V	
			$I_{OH} = -16 \text{ mA}$	3.0	2.4	2.8	_	2.4	_		
			I _{OH} = -24 mA	3.0	2.3	2.68	_	2.3	_		
				$I_{OH} = -32 \text{ mA}$	4.5	3.8	4.2	_	3.8	_	
					1.8		0	0.1	_	0.1	
Low-level output voltage VoL —		$V_{IN} = V_{IL}$ $I_{OL} = 100 \mu\text{A}$ $I_{OL} = 8 m\text{A}$ $I_{OL} = 16 m\text{A}$ $I_{OL} = 24 m\text{A}$	I _{OL} = 100 μA	2.3		0	0.1	_	0.1	-	
				3.0		0	0.1	_	0.1		
			4.5		0	0.1	_	0.1	V		
			$I_{OL} = 8 \text{ mA}$	2.3		0.1	0.3	_	0.3		
			I _{OL} = 16 mA	3.0		0.15	0.4	_	0.4		
			I _{OL} = 24 mA	3.0		0.22	0.55	_	0.55		
			$I_{OL} = 32 \text{ mA}$	4.5	_	0.22	0.55	_	0.55		
Input leakage current	I _{IN}	_	V _{IN} = 5.5 V or GND		0- 5.5	_	_	±1	_	±10	μА
Quiescent supply current	I _{CC}		V _{IN} = V _{CC} or GND		5.5		_	2		20	μА

2 2003-01-28

AC Characteristics (input: $t_r = t_f = 3 \text{ ns}$)

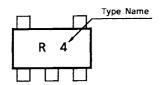
Characteristics Symbol	Test Circuit	Test Condition		Ta = 25°C			Ta = -40~85°C		Unit	
			V _{CC} (V)	Min	Тур.	Max	Min	Max	Unit	
Propagation delay time tphL			$C_L = 15 \text{ pF},$ $R_L = 1 \text{ M}\Omega$	1.8	2.0	4.6	10.0	2.0	10.5	
				2.5 ± 0.2	0.8	3.0	7.0	0.8	7.5	
	t _{PLH}			3.3 ± 0.3	0.5	2.4	4.7	0.5	5.0	
			5.0 ± 0.5	0.5	1.9	4.1	0.5	4.4	ns	
			$C_L = 50 \text{ pF},$ $R_L = 500 \Omega$	3.3 ± 0.3	1.5	3.0	5.2	1.5	5.5	
				5.0 ± 0.5	0.8	2.4	4.5	0.8	4.8	
Input capacitance	C _{IN}	_	_	0-5.5	_	4	_	_	_	pF
Power dissipation capacitance	C		(Note)	3.3	_	19	_	_	_	pF
	OPD	C _{PD} —		5.5		27	—	—	—	

Note: C_{PD} is defined as the value of the internal equivalent capacitance which is calculated from the operating current consumption without load.

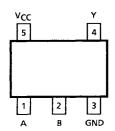
Average operating current can be obtained by the equation.

$$I_{CC (opr)} = C_{PD} \cdot V_{CC} \cdot f_{IN} + I_{CC}$$

Marking



Pin Assignment (top view)



Truth Table

Α	В	Υ
L	L	L
L	Н	Н
Н	L	Н
Н	Н	Н

Logic Diagram

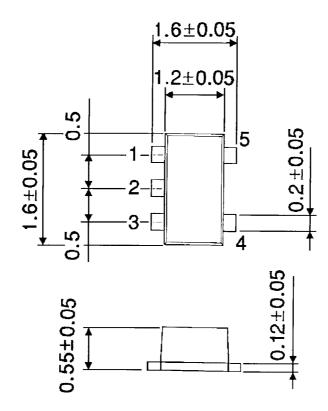
3



2003-01-28

Package Dimensions

SON5-P-0.50 Unit: mm



Weight: 0.003 g (typ.)

RESTRICTIONS ON PRODUCT USE

000707EBA

- TOSHIBA is continually working to improve the quality and reliability of its products. Nevertheless, semiconductor devices in general can malfunction or fail due to their inherent electrical sensitivity and vulnerability to physical stress. It is the responsibility of the buyer, when utilizing TOSHIBA products, to comply with the standards of safety in making a safe design for the entire system, and to avoid situations in which a malfunction or failure of such TOSHIBA products could cause loss of human life, bodily injury or damage to property.
 In developing your designs, please ensure that TOSHIBA products are used within specified operating ranges as set forth in the most recent TOSHIBA products specifications. Also, please keep in mind the precautions and conditions set forth in the "Handling Guide for Semiconductor Devices," or "TOSHIBA Semiconductor Reliability Handbook" etc..
- The TOSHIBA products listed in this document are intended for usage in general electronics applications (computer, personal equipment, office equipment, measuring equipment, industrial robotics, domestic appliances, etc.). These TOSHIBA products are neither intended nor warranted for usage in equipment that requires extraordinarily high quality and/or reliability or a malfunction or failure of which may cause loss of human life or bodily injury ("Unintended Usage"). Unintended Usage include atomic energy control instruments, airplane or spaceship instruments, transportation instruments, traffic signal instruments, combustion control instruments, medical instruments, all types of safety devices, etc.. Unintended Usage of TOSHIBA products listed in this document shall be made at the customer's own risk.
- The products described in this document are subject to the foreign exchange and foreign trade laws.
- The information contained herein is presented only as a guide for the applications of our products. No responsibility is assumed by TOSHIBA CORPORATION for any infringements of intellectual property or other rights of the third parties which may result from its use. No license is granted by implication or otherwise under any intellectual property or other rights of TOSHIBA CORPORATION or others.
- The information contained herein is subject to change without notice.