TOSHIBA CMOS Linear Integrated Circuit Silicon Monolithic

TC75S57F,TC75S57FU,TC75S57FE

Single Comparator

The TC75S57F/TC75S57FU/TC75S57FE is a CMOS general-purpose single comparator. The device can operate off a single power supply and draws a lower supply current than a conventional bipolar general-purpose comparator. This device's push-pull output stage can be directly connected to TTL or CMOS logic ICs, among others.

Features

• Low-current power supply : $IDD = 100 \mu A \text{ (typ.)}$

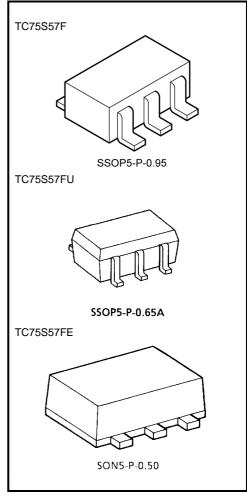
· Single power supply operation

• Wide common mode input voltage range: VSS~VDD - 0.9 V

• Push-pull output circuit

Low input bias current

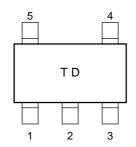
Small package



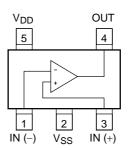
Weight

SSOP5-P-0.95 : 0.014 g (typ.) SSOP5-P-0.65A : 0.006 g (typ.) SON5-P-0.50 : 0.003 g (typ.)

Marking (top view)



Pin Connection (top view)



Maximum Ratings (Ta = 25°C)

Characteristics		Symbol	Rating	Unit	
Supply voltage		V_{DD}, V_{SS}	±3.5 or 7	V	
Differential input voltage		DV _{IN}	±7	V	
Input voltage		V _{IN}	V _{SS} ~V _{DD}	٧	
Output Current		lout	±35	mA	
Power dissipation	TC75S57F/FU	P _D	200	mW	
	TC75S57FE		100	IIIVV	
Operating tempera	ture	T _{opr}	-40~85	°C	
Storage temperature		T _{stg}	-55~125	°C	

Note: This device's CMOS structure makes it prone to latch-up. To prevent latch-up, please take the following precautions:

2

- Ensure that no I/O pin's voltage level ever exceeds V_{DD} or drops below V_{SS}.
 In addition, check the power-on timing.
- Do not subject the device to excessive noise.

Electrical Characteristics (unless otherwise specified, $V_{DD}=5~V,~V_{SS}=GND,~Ta=25^{\circ}C)$

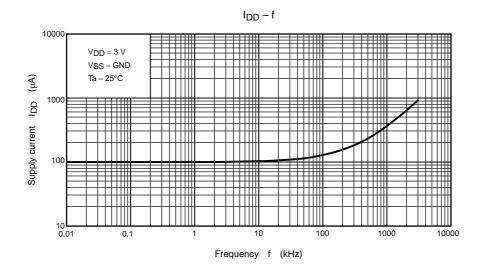
Characteristics	Symbol	Test Circuit	Test Condition	Min	Тур.	Max	Unit
Input offset voltage	V _{IO}	_	_	_	±1	±7	mV
Input offset current	I _{IO}	_	_	_	1	_	рА
Input bias current	lį	_	_	_	1	_	рА
Common mode input voltage	CMV _{IN}	_	_	0	_	4.1	V
Supply current	I _{DD} (Note)	_	_	_	110	220	μА
Voltage gain	G _V	_	_	_	94	_	dB
Sink current	I _{sink}	_	V _{OL} = 0.5 V	13	25	_	mA
Source current	I _{source}	_	V _{OH} = 4.5 V	9	21	_	mA
Output voltage	V _{OL}	_	I _{sink} = 5.0 mA	_	0.1	0.3	V
Output voltage	V _{OH}	_	I _{source} = 5.0 mA	4.7	4.9	_	
Operating supply voltage	V_{DD}	_	_	1.8	_	7.0	V
Dronagation dolay time (turn on)	t _{PLH} (1)	_	Over drive = 100 mV	_	140	_	ns
Propagation delay time (turn on)	t _{PLH} (2)	_	TTL step input	_	90	_	
Propagation delay time (turn off)	t _{PHL} (1)	_	Over drive = 100 mV	_	90	_	ns
	t _{PHL} (2)	_	TTL step input	_	70	_	
Response time	t _{TLH}	_	Over drive = 100 mV	_	11	_	ns
	t _{THL}	_	Over drive = 100 mV	_	7	_	

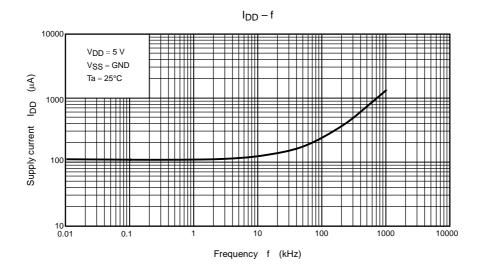
Electrical Characteristics (unless otherwise specified, $V_{DD}=3~V,~V_{SS}=GND,~Ta=25^{\circ}C)$

Characteristics	Symbol	Test Circuit	Test Condition	Min	Тур.	Max	Unit
Input offset voltage	V _{IO}	_	_	_	±1	±7	mV
Input offset current	I _{IO}	_	_	_	1	_	pА
Input bias current	lį	_	_	_	1	_	pА
Common mode input voltage	CMV _{IN}	_	_	0	_	2.1	V
Supply current	I _{DD} (Note)	_	_	_	100	200	μА
Sink current	I _{sink}	_	V _{OL} = 0.5 V	6	18	_	mA
Source current	I _{source}	_	V _{OH} = 2.5 V	3	15	_	mA
Output voltage	V _{OL}	_	I _{sink} = 5.0 mA	_	0.15	0.35	V
Output voltage	V _{OH}	_	I _{source} = 5.0 mA	2.65	2.85	_	
Propagation delay time (turn on)	t _{PLH}	_	Over drive = 100 mV	_	110	_	ns
Propagation delay time (turn off)	t _{PHL}	_	Over drive = 100 mV	_	90	_	ns
Response time	t _{TLH}	_	Over drive = 100 mV	_	7	_	no
	t _{THL}	_	Over drive = 100 mV	_	8	_	ns

Note: This device's current consumption increases as its operating frequency increases. Note that the power dissipation should not exceed the allowable power dissipation.

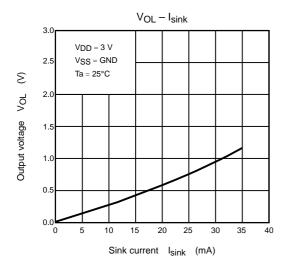
3

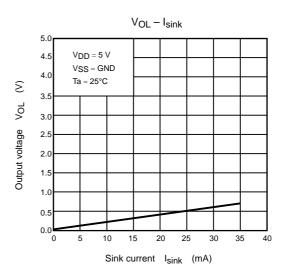


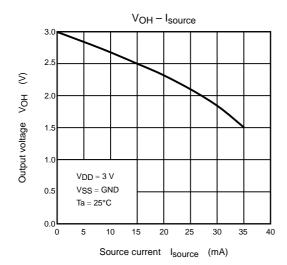


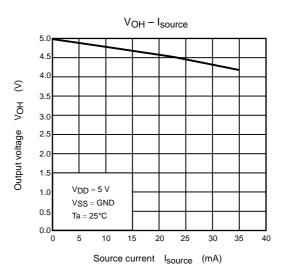
4

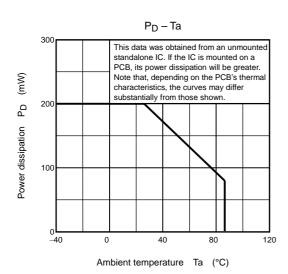
2002-02-20





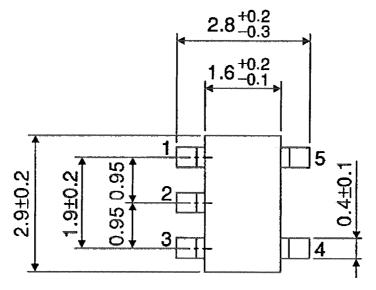


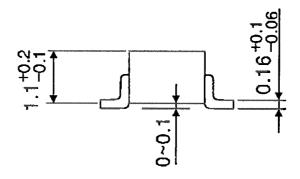




Package Dimensions

SSOP5-P-0.95 Unit: mm



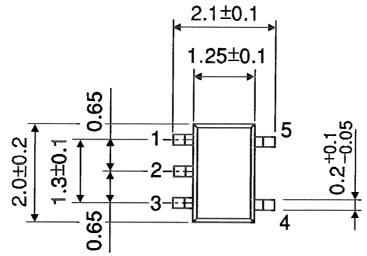


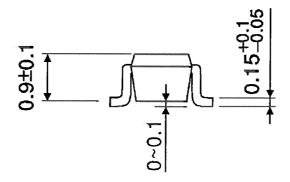
6

Weight: 0.014 g (typ.)

Package Dimensions

SSOP5-P-0.65A Unit: mm





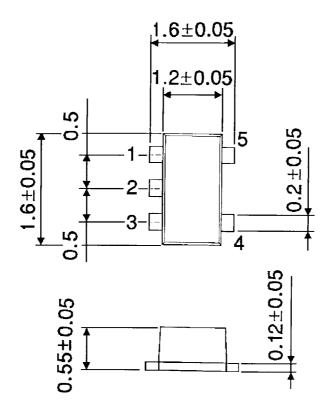
7

Weight: 0.006 g (typ.)



Package Dimensions

SON5-P-0.50 Unit: mm



Weight: 0.003 g (typ.)

8

RESTRICTIONS ON PRODUCT USE

000707EBA

- TOSHIBA is continually working to improve the quality and reliability of its products. Nevertheless, semiconductor devices in general can malfunction or fail due to their inherent electrical sensitivity and vulnerability to physical stress. It is the responsibility of the buyer, when utilizing TOSHIBA products, to comply with the standards of safety in making a safe design for the entire system, and to avoid situations in which a malfunction or failure of such TOSHIBA products could cause loss of human life, bodily injury or damage to property.
 In developing your designs, please ensure that TOSHIBA products are used within specified operating ranges as set forth in the most recent TOSHIBA products specifications. Also, please keep in mind the precautions and conditions set forth in the "Handling Guide for Semiconductor Devices," or "TOSHIBA Semiconductor Reliability Handbook" etc..
- The TOSHIBA products listed in this document are intended for usage in general electronics applications (computer, personal equipment, office equipment, measuring equipment, industrial robotics, domestic appliances, etc.). These TOSHIBA products are neither intended nor warranted for usage in equipment that requires extraordinarily high quality and/or reliability or a malfunction or failure of which may cause loss of human life or bodily injury ("Unintended Usage"). Unintended Usage include atomic energy control instruments, airplane or spaceship instruments, transportation instruments, traffic signal instruments, combustion control instruments, medical instruments, all types of safety devices, etc.. Unintended Usage of TOSHIBA products listed in this document shall be made at the customer's own risk.
- The products described in this document are subject to the foreign exchange and foreign trade laws.
- The information contained herein is presented only as a guide for the applications of our products. No
 responsibility is assumed by TOSHIBA CORPORATION for any infringements of intellectual property or other
 rights of the third parties which may result from its use. No license is granted by implication or otherwise under
 any intellectual property or other rights of TOSHIBA CORPORATION or others.
- The information contained herein is subject to change without notice.