## **Product Preview**

MRFIC2408PP/D Rev. 0, 08/2002

2.4 GHz RF Power Amplifier for Bluetooth™ Applications





# **MRFIC2408**



(Scale 2:1)

# Package Information Plastic Package Case 1408 (QFN-12)

### **Ordering Information**

Device	Marking	Package		
PRFIC2408	2408	QFN-12		

The MRFIC2408 is a single chip RF Power Amplifier intended for 2.4 GHz ISM Band applications. It can be used to implement Bluetooth<sup>TM</sup> Class I operation and contains power control circuitry.

- Power Supply Range: 2.7 to 3.6 V
- Power Amplifier Enable/Disable Function
- Over 20 dB of Power Control
- Low Power Shutdown Mode

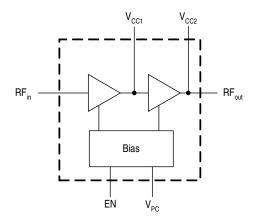


Figure 1. Simplified Block Diagram

**Table 1. Maximum Ratings** 

Ratings	Symbol	Value	Unit
Supply Voltage	V <sub>CC</sub>	6.0	V
Storage Temperature Range	T <sub>stg</sub>	-55 to 150	°C
Operating Case Temperature Range	T <sub>C</sub>	-40 to 110	°C
Input Signal (PA In)	P <sub>in</sub>	5.0	dBm

NOTE: Maximum Ratings are those values beyond which damage to the device may occur. Functional operation should be restricted to the limits in the Electrical Characteristics tables.

**Table 2. Electrical Characteristics** 

 $(V_{CC} = 3.0 \text{ V}, RF_{in} = 2.0 \text{ dBm}, f = 2.45 \text{ GHz}, T_A = 25^{\circ}\text{C})$ 

Characteristic	Conditions	Symbol	Min	Тур	Max	Unit
Quiescent Current	No RF, $V_{EN} = 3.0 \text{ V}$ , $V_{PC} = 3.0 \text{ V}$	I <sub>CCQ</sub>	-	220	-	mA
Shut-Off Current	No RF, $V_{EN} = 0 \text{ V}$ , $V_{PC} = 3.0 \text{ V}$	Iccs	-	0.001	-	mA
Saturated Output Power	V <sub>EN</sub> = 3.0 V, V <sub>PC</sub> = 3.0 V	P <sub>out</sub>	-	23	-	dBm
Power Gain	V <sub>EN</sub> = 3.0 V, V <sub>PC</sub> = 3.0 V	G <sub>P</sub>	-	21	-	dB
Disable Isolation	$RF_{in} = 2.0 \text{ dBm},$ $V_{EN} = 0 \text{ V}, V_{PC} = 3.0 \text{ V}$	S <sub>21</sub>   <sub>off</sub>	30	-	-	dB
Harmonics (2f, 3f, 4f)	V <sub>EN</sub> = 3.0 V, V <sub>PC</sub> = 3.0 V	f <sub>o</sub>	-	-	-25	dB

**NOTE:**  $V_{EN}$  = Enable Voltage and  $V_{PC}$  = Power Control Voltage.

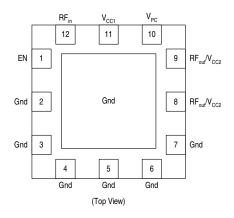


Figure 2. Pin Connections

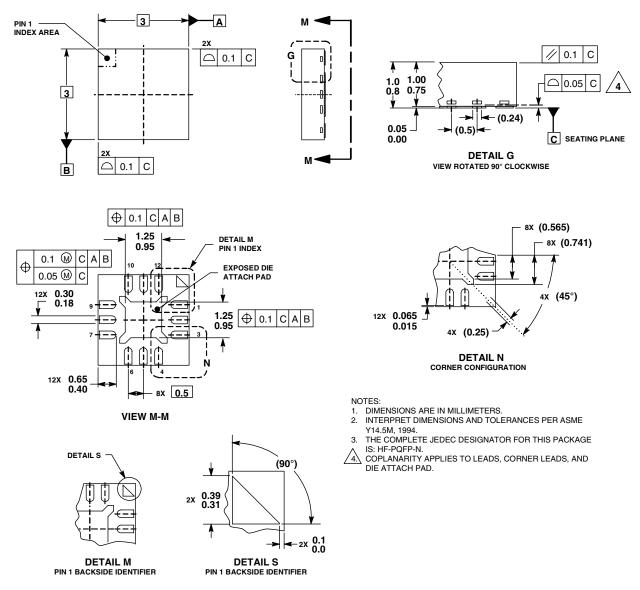


Figure 3. Outline Dimensions for QFN-12, 3x3 mm (Case 1408-01, Issue O)

#### **HOW TO REACH US:**

#### **USA/EUROPE/LOCATIONS NOT LISTED:**

Motorola Literature Distribution; P.O. Box 5405, Denver, Colorado 80217 1-303-675-2140 or 1-800-441-2447

#### JAPAN:

Motorola Japan Ltd.; SPS, Technical Information Center, 3-20-1, Minami-Azabu Minato-ku, Tokyo 106-8573 Japan 81-3-3440-3569

#### ASIA/PACIFIC:

Motorola Semiconductors H.K. Ltd.; Silicon Harbour Centre, 2 Dai King Street, Tai Po Industrial Estate, Tai Po, N.T., Hong Kong 852-26668334

#### **TECHNICAL INFORMATION CENTER:**

1-800-521-6274

#### **HOME PAGE:**

http://www.motorola.com/semiconductors

Information in this document is provided solely to enable system and software implementers to use Motorola products. There are no express or implied copyright licenses granted hereunder to design or fabricate any integrated circuits or integrated circuits based on the information in this document.

Motorola reserves the right to make changes without further notice to any products herein. Motorola makes no warranty, representation or guarantee regarding the suitability of its products for any particular purpose, nor does Motorola assume any liability arising out of the application or use of any product or circuit, and specifically disclaims any and all liability, including without limitation consequential or incidental damages. "Typical" parameters which may be provided in Motorola data sheets and/or specifications can and do vary in different applications and actual performance may vary over time. All operating parameters, including "Typicals" must be validated for each customer application by customer's technical experts. Motorola does not convey any license under its patent rights nor the rights of others. Motorola products are not designed, intended, or authorized for use as components in systems intended for surgical implant into the body, or other applications intended to support or sustain life, or for any other application in which the failure of the Motorola product could create a situation where personal injury or death may occur. Should Buyer purchase or use Motorola products for any such unintended or unauthorized application, Buyer shall indemnify and hold Motorola and its officers, employees, subsidiaries, affiliates, and distributors harmless against all claims, costs, damages, and expenses, and reasonable attorney fees arising out of, directly or indirectly, any claim of personal injury or death associated with such unintended or unauthorized use, even if such claim alleges that Motorola was negligent regarding the design or manufacture of the part.



Motorola and the Stylized M Logo are registered in the U.S. Patent and Trademark Office. The Bluetooth trademarks are owned by their proprietor and used by Motorola, Inc., under license. All other product or service names are the property of their respective owners. Motorola, Inc. is an Equal Opportunity/Affirmative Action Employer.

© Motorola, Inc. 2002