



ARCHIVED BY FREESCALE SEMICONDUCTOR, INC. 2005

MC13751

Dual-Band Upmixer and Driver Amplifier

The MC13751 is an integrated transmit upmixer and driver amplifier designed for use in cellular phones. It includes two mixers and two RF step attenuators. The device is fabricated using Motorola's Advanced RF BiCMOS process with the SiGe:C option and is housed in a leadless QFN-24 package.

- Total Gain:
 - 22 dB for Low Band 19.5 dB for High Band
- Total Current Consumption = 53 mA (Typ)
- Available in Tape and Reel, 2500 Units per 12 mm, 7 inch Reel

DUAL-BAND UPMIXER AND DRIVER AMPLIFIER

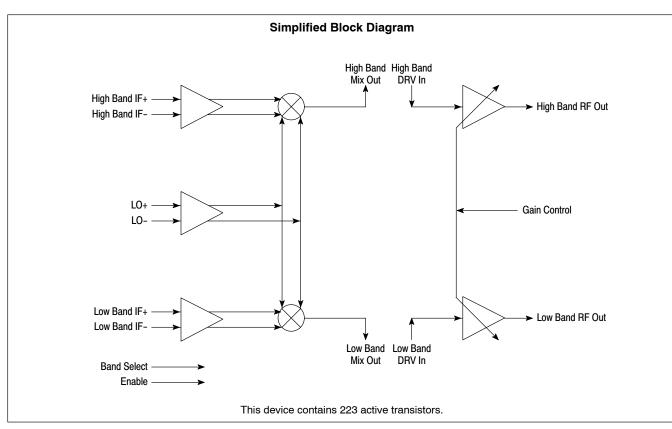
SEMICONDUCTOR **TECHNICAL DATA**



PLASTIC PACKAGE **CASE 1307** (QFN-24, Tape and Reel Only)

ORDERING INFORMATION

Device	Device Marking	Package
MC13751FCR2	MC751	QFN-24

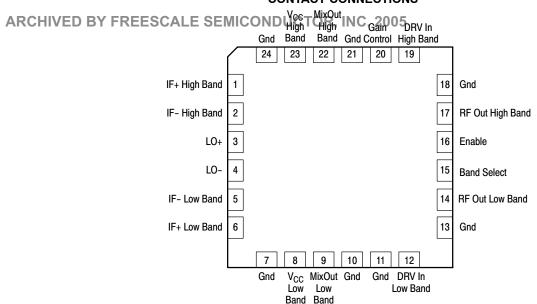


SEMICONDUCTOR, INC. 2005 Semiconductor, In FREESCALE BY ARCHIVED

Definitive Data - Motorola reserves the right to change the Production detail specifications as



CONTACT CONNECTIONS



MAXIMUM RATINGS

Rating	Symbol	Value	Unit
Supply Voltage	V _{CC}	3.6	V
LO Input Power		0	dBm
IF Input Level		0	dBm
Operating Temperature Range	T _A	-30 to 85	°C

NOTES: 1. Maximum Ratings are those values beyond which damage to the device may occur. Functional operation should be restricted to the limits in the Electrical Characteristics tables.

DC ELECTRICAL CHARACTERISTICS

Characteristic	Symbol	Min	Тур	Max	Unit
Supply Voltage		2.7	2.78	2.86	V
Power Supply Current		-	53	64	mA
Enable Inactive State Active State		_ 1.6	- -	0.6	V
Band 800 MHz Enabled 1900 MHz Enabled		_ 1.6		0.6	V
Power Down State Leakage Current (0.2 V Logic Levels)		-	=	25	μА
Gain Select Voltage Gain High = 1 Gain Low = 0		1.6 _	- -	_ 0.6	V
Gain Select (enable and band signals current)		_	_	10	μΑ

^{2.} ESD (electrostatic discharge) immunity meets Human Body Model (HBM) ≤250 V and Machine Model (MM) ≤25 V. Additional ESD data available upon request.



ELECTRICAL CHARACTERISTICS

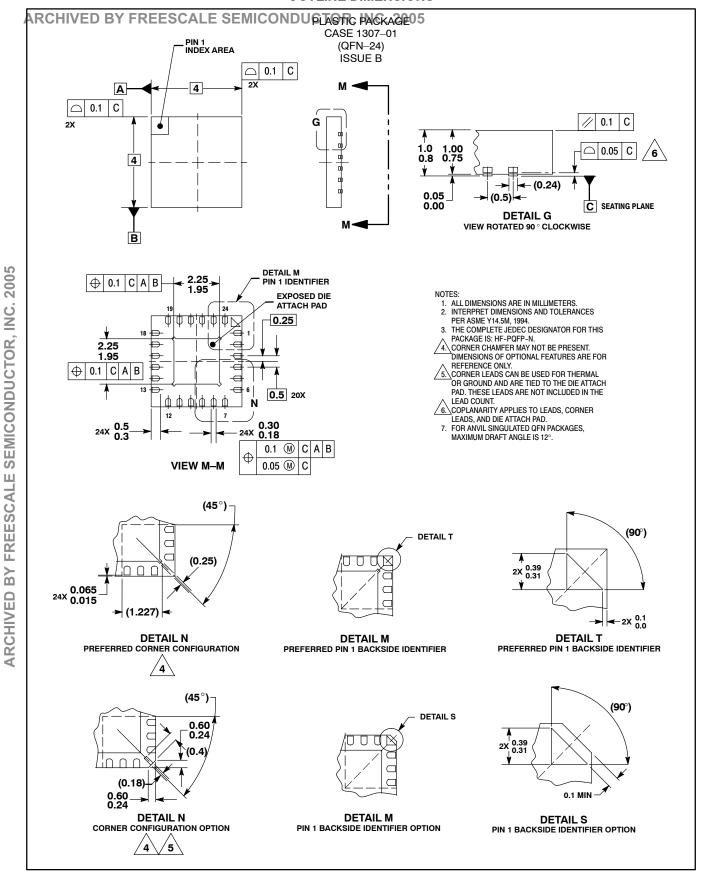
Characteristic	Conditions	Symbol	Min	Тур	Max	Unit
RCHIVED BY FREESCALE SEMICONDU	JCTOR, INC	2005				MHz
Low Band			150	178	250	
High Band			150	213	250	
LO Frequency Range						MHz
Low Band			1002	_	1029	
High Band			2028	-	2125	
RF Frequency Range						MHz
Low Band			824	-	849	
High Band			1850	=	1910	
IF Input Level, Both Bands (differential, typ –7.0 dBm)			-60	_	0	dBm
LO Input Level, Both Bands (differential)			-12	-10	-8.0	dBm
RF GMSK Output Level						dBm
Both Bands			10	=	=	
Both Bands, Low Gain			6.0	-	-	
RF Linear Output Level, TDMA						dBm
Both Bands			6.0	_	-	
Both Bands, Low Gain			2.0	_	_	
ACP						dBc
@ f ±30 kHz, TDMA			-32	=	=	
@ f ±60 kHz, TDMA			-51	_	_	
@ f ±200 kHz, GSM @ f ±400 kHz, GSM			-36 -66	_	=	
			-00	_	_	dD.c
Conversion Gain Mixer Low Band			6.3	8.3	10.3	dBc
High Band			6.5	8.5	10.5	
Gain, Driver, High Gain			0.0	0.0	10.0	dBc
Low Band			11.7	13.7	15.7	ubc
High Band			9.0	11	13	
Gain, Drivers, Low Gain						dBc
Low Band			7.7	9.7	11.7	4.20
High Band			5.0	7.0	9.0	
Noise Figure						dB
Mixer (SSB)			_	11	14	
Drivers			-	5.0	8.0	
IF Impedance (differential)			=	200	=	Ω
LO Impedance (differential)			-	100	-	Ω
RF Impedance (Both Bands @ Mixer (rf out, driver rf in and driver rf out))			_	50	-	Ω

SPURIOUS (measured with interstage filter)

Characteristic	Symbol	Min	Тур	Max	Unit
LO Leakage to RF Port (Both bands, P _{out} = 6.0 dBm)		=	=	-20	dBc
IF Leakage to RF Port (Both bands)		=	=	- 50	dBc
Image Supression (Both bands)		-	=	-20	dBc
2x Image Supression (Both bands)		-	=	-40	dBc
LO – 2x IF (Both bands)		=	=	-30	dBc
2x LO - 7x IF (Low band)		=	=	-40	dBc
5 * IF (Low band)		-	=	-80	dBc
11 * IF (Low band)		=	=	-80	dBc



OUTLINE DIMENSIONS





ARCHIVED BY FREESCALE SEMICONDUCTOR, INC. 2005

Motorola reserves the right to make changes without further notice to any products herein. Motorola makes no warranty, representation or guarantee regarding the suitability of its products for any particular purpose, nor does Motorola assume any liability arising out of the application or use of any product or circuit, and specifically disclaims any and all liability, including without limitation consequential or incidental damages. "Typical" parameters which may be provided in Motorola data sheets and/or specifications can and do vary in different applications and actual performance may vary over time. All operating parameters, including "Typicals" must be validated for each customer application by customer's technical experts. Motorola does not convey any license under its patent rights nor the rights of others. Motorola products are not designed, intended, or authorized for use as components in systems intended for surgical implant into the body, or other applications intended to support or sustain life, or for any other application in which the failure of the Motorola product could create a situation where personal injury or death may occur. Should Buyer purchase or use Motorola products for any such unintended or unauthorized application, Buyer shall indemnify and hold Motorola and its officers, employees, subsidiaries, affiliates, and distributors harmless against all claims, costs, damages, and expenses, and reasonable attorney fees arising out of, directly or indirectly, any claim of personal injury or death associated with such unintended or unauthorized use, even if such claim alleges that Motorola was negligent regarding the design or manufacture of the part. Motorola, Inc. Motorola, Inc. is an Equal Opportunity/Affirmative Action Employer. MOTOROLA and the logo are registered in the US Patent & Trademark Office. All other product or service names are the property of their respective owners.

© Motorola, Inc. 2002

How to reach us:

USA/EUROPE/Locations Not Listed: Motorola Literature Distribution; P.O. Box 5405, Denver, Colorado 80217. 1–303–675–2140 or 1–800–441–2447

Technical Information Center: 1–800–521–6274

JAPAN: Motorola Japan Ltd.; SPS, Technical Information Center, 3–20–1, Minami–Azabu. Minato-ku, Tokyo 106–8573 Japan. 81–3–3440–3569

ASIA/PACIFIC: Motorola Semiconductors H.K. Ltd.; Silicon Harbour Centre, 2, Dai King Street, Tai Po Industrial Estate, Tai Po, N.T., Hong Kong. 852–26668334

HOME PAGE: http://www.motorola.com/semiconductors/

