

M27V201

2 Mbit (256Kb x 8) Low Voltage UV EPROM and OTP EPROM

- LOW VOLTAGE READ OPERATION: 3V to 3.6V
- FAST ACCESS TIME: 120ns
- LOW POWER CONSUMPTION:
 - Active Current 15mA at 5MHz
 - Standby Current 20µA
- PROGRAMMING VOLTAGE: 12.75V ± 0.25V
- PROGRAMMING TIME: 100µs/byte (typical)
- ELECTRONIC SIGNATURE
 - Manufacturer Code: 20h
 - Device Code: 61h


DESCRIPTION

The M27V201 is a low voltage 2 Mbit EPROM offered in the two ranges UV (ultra violet erase) and OTP (one time programmable). It is ideally suited for microprocessor systems requiring large data or program storage and is organised as 262,144 by 8 bits.

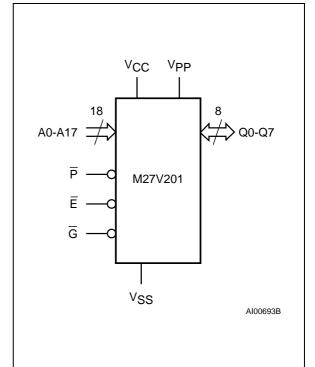
The M27V201 operates in the read mode with a supply voltage as low as 3V. The decrease in operating power allows either a reduction of the size of the battery or an increase in the time between battery recharges.

The FDIP32W (window ceramic frit-seal package) has a transparent lid which allow the user to expose the chip to ultraviolet light to erase the bit pattern. A new pattern can then be written to the device by following the programming procedure.

For applications where the content is programmed only one time and erasure is not required, the M27V201 is offered in PDIP32, PLCC32 and TSOP32 (8 x 20 mm) packages.



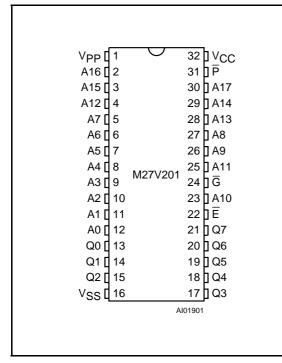
Logic Diagram



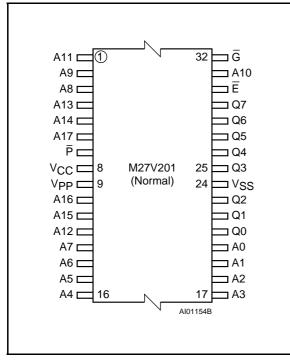
B27V201/805

Complete data available on DATA-on-DISC CD-ROM or at www.st.com

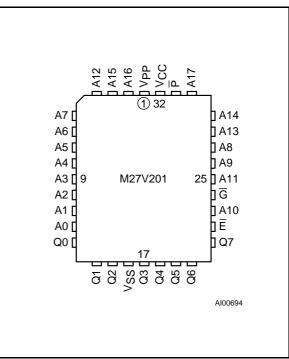
DIP Pin Connections



TSOP Pin Connections



LCC Pin Connections



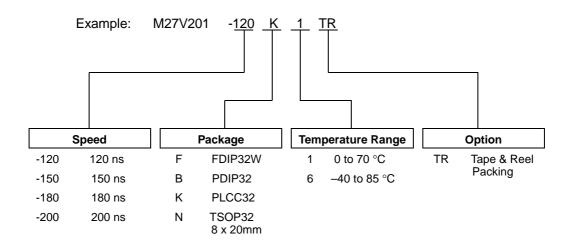
Signal Names

A0-A17	Address Inputs
Q0-Q7	Data Outputs
Ē	Chip Enable
G	Output Enable
P	Program
V _{PP}	Program Supply
V _{CC}	Supply Voltage
Vss	Ground

2/3

57

ORDERING INFORMATION SCHEME



For a list of available options (Speed, Package, etc...) or for further information on any aspect of this device, please contact the STMicroelectronics Sales Office nearest to you.

57