Mute detector IC BA3703F

The BA3703F is a mute detector designed for car stereos. It features low external parts count, and can detect mute whether the tape is playing or being fast-forwarded.

It features a wide power supply voltage range (6.0V to 16.0V) and is ideal for use in car stereos and other audio equipment.

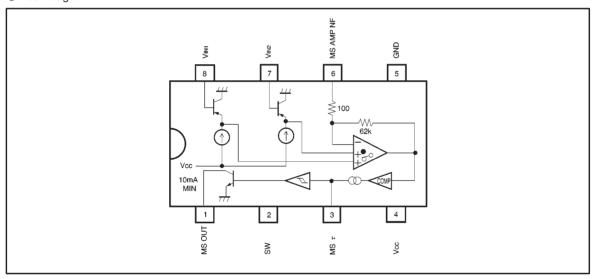
Application

Car stereos

Features

- 1) Can detect mute during playback and fast-forward.
- The signal detect and mute detect times can be set using attached components.
- 3) Wide operating voltage range (6.0V to 16.0V).

Block diagram



■Absolute maximum ratings (Ta = 25°C)

	• •		
Parameter	Symbol	Limits	Unit
Power supply voltage	Vcc	18	٧
Power dissipation	Pd	550*	mW
Operating temperature	Topr	−30~+85	Ç
Storage temperature	Tstg	-55~+125	ಭ

^{*} When mounted on a 70mm×70mm×1.6mm glass epoxy board. Reduced by 5.5mW for each increase in Ta of 1°C over 25°C.

■Recommended operating conditions (Ta = 25°C)

Parameter	Symbol	Min.	Тур.	Max.	Unit
Power supply voltage	Vcc	6.0	_	16.0	٧



Audio ICs BA3703F

●Electrical characteristics (unless otherwise noted, Ta = 25°C, Vcc = 9V, Vdd = 5V, f = 1kHz, measurement circuit: Fig. 1)

Parameter	Symbol	Min.	Тур.	Max.	Unit	Conditions
Quiescent current	lα	_	0.85	2.0	mA	V _{2PIN} =0V, V _{IN} =0V _{rms}
Song detection level 1	V _{MS1}	-55	-52	-49	dBm	V _{2PIN} =0V, pin 8 input voltage
Song detection level 2	V _{M\$2}	-55	-52	-49	dBm	V _{2PIN} =5V, pin 7 input voltage
Song detection time*1	T ₁	7.7	11	14.3	ms	$C \tau = 1 \mu F$, $R \tau = 33k\Omega$ $V_{IN} = 0 V_{rms} \rightarrow -40 dBm$
Mute detection time*2	T ₂	30	40	50	ms	$C \tau = 1 \mu F$, $R \tau = 33k \Omega$ $V_{IN} = -40dBm \rightarrow 0V_{rms}$
Control pin high level	Vтнн	4.2	_	_	V	_
Control pin low level	V _{THL}	_	_	1.4	V	_
Control pin input current	lin	_	100	200	μΑ	V _{2PIN} =5V
Control pin output current	Іоит	_	140	270	μΑ	V _{2PIN} =0V
MS OUT maximum input current	Імѕо	10	_	_	mA	V _{3РIN} ≧4.2V
MS OUT leakage current	Імѕ	_	0.5	2.0	μΑ	_

^{*1} The time from when VIN is input until MS OUT goes low.

Measurement circuit

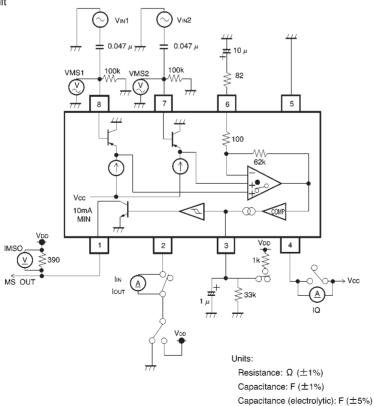
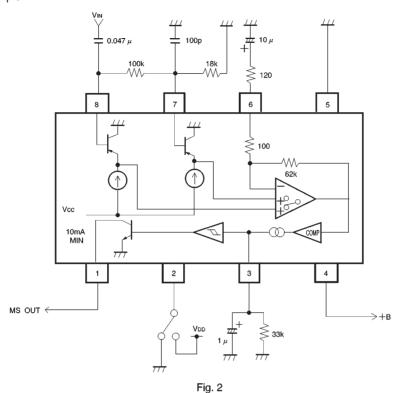


Fig. 1

^{*2} The time from when VIN becomes VIN = 0 until MS OUT goes high.

Audio ICs BA3703F

Application example



Electrical characteristic curves

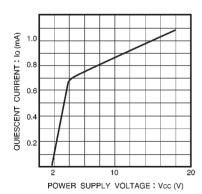


Fig. 3 Quiescent current vs. power supply voltage

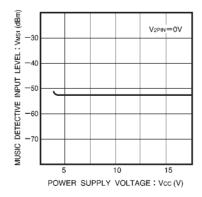


Fig. 4 Song detection input level 1 vs. power supply voltage

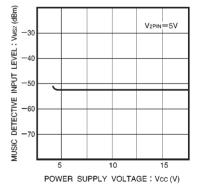


Fig. 5 Song detection input level 2 vs. power supply voltage

Audio ICs BA3703F

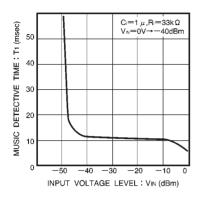


Fig. 6 Song detection time vs. input voltage level

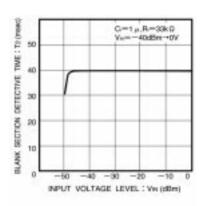


Fig. 7 Mute detection time vs. input voltage level

●External dimensions (Units: mm)

